





AGENDA AIRPORTS BOARD Thursday August 17, 2017 1:30 p.m. Town of Hilton Head Island, Council Chambers **NO AUDIO/VIDEO WILL BE AVAILABLE AT THE HILTON HEAD ISLAND LIBRARY**

- 1. CALL TO ORDER
- 2. PLEDGE OF ALLEGIANCE
- 3. APPROVAL OF JULY MINUTES
- 4. PUBLIC COMMENT Limited to Three Minutes Each Person
- 5. AIRPORT UPDATES Jon Rembold
- 6. DIRECTOR'S REPORT Jon Rembold
- 7. NEW BUSINESS Jon Rembold
 - Recommendation for Contract Award for RWY 3 Extension Project
 - Board Approval of ATAX application
 - HXD Parking
- 8. UNFINISHED BUSINESS Jon Rembold
- 9. PUBLIC COMMENT Limited to Three Minutes Each Person
- **10. FUTURE MEETINGS**

Airports Board: The next meeting will be held on Thursday, September 21, 2017, 1:30 pm at The Town of Hilton Head Island, Council Chambers.

ADJOURNMENT







AIRPORTS BOARD

July 20, 2017

The electronic and print media were duly notified in Accordance with the State Freedom of Information Act

Notification: To view video of full discussion of this meeting please visit http://beaufort.granicus.com/ViewPublisher.php?view_id=2

The Airports Board met on Thursday, July 20, at 1:30 p.m. at Beaufort County Government Building, County Council Chambers. Chairman Sells called the meeting to order and led the attendees in the Pledge of Allegiance.

ATTENDANCE

Airports Board Members: Rich Sells, Dan Ahern, Howard Ackerman, Wally Wallace, Leslie Adlam and Blakely Williams (Absent: Anne Esposito, Lex Brown, Jim Buckley, Greg Viventi and Gerry Costa).

County Staff: Jon Rembold, Airports Director; Renee' Ford, Administrative Assistant Public: Judy Elder - Talbert, Bright and Ellington; Mike Peery – Signature Flight Support

MOTION TO ACCEPT MINUTES

Motion: It was moved by Ms. Adlam seconded by Mr. Ahern that the June 15, 2017 meeting minutes be approved. The vote was FOR – Rich Sells, Dan Ahern, Howard Ackerman, Wally Wallace, Leslie Adlam and Blakely Williams_AGAINST – None. ABSENT – Anne Esposito, Lex Brown, Jim Buckley, Greg Viventi and Gerry Costa. <u>MOTION PASSED</u>.

PUBLIC COMMENTS - None

AIRPORT PROJECT UPDATES

LADY'S ISLAND PROJECT UPDATE

RWY07 TREE OBSTRUCTION REMOVAL – coordinating with SCE&G; project will begin depending on contractor schedule.

PHASE I PROJECTS – project includes RWY improvements, parallel TWY, additional aircraft parking, helicopter landing areas; continue to move forward.

Charts were displayed for AvGas, Jet A sales and aircraft operations.

HILTON HEAD PROJECT UPDATE

RWY 21 Extension – Mr. Rembold presented a slideshow on RWY 21 and other improvements at HXD. <u>https://prezi.com/view/pkMQhrrmrJ3bqF7Ey845/</u>

RUNWAY 03 Extension – Property Acquisition- submitted offer to property owner; will submit grant application in August anticipate award in September/October. Approximately 8 months construction schedule once started.

Charts were displayed for AvGas, Jet A sales, Total Aircraft Operations and Enplanements/Deplanements.

DIRECTOR'S REPORT

Mr. Rembold stated to develop hangars at ARW, the parcel straddles City and County jurisdiction. County sent the City an Intergovernmental agreement (IGA) for review; FAA Rusty Nealis & Amy McCormick toured both airports; and FY2018 budget was approved by County Council. Will be submitting ATAX applications for both airports for tourism.

<u>NEW BUSINESS</u> – Architect firm submitted proposal for 154 Beach City Road renovation for Airports Administration office and maintenance. Kudos to Chief Yeager for the insight in renovating part of 154 Beach City Road. Wood & Partners Inc. submitted proposal for terminal campus revitalization.

UNFINISHED BUSINESS - None

PUBLIC COMMENTS – None

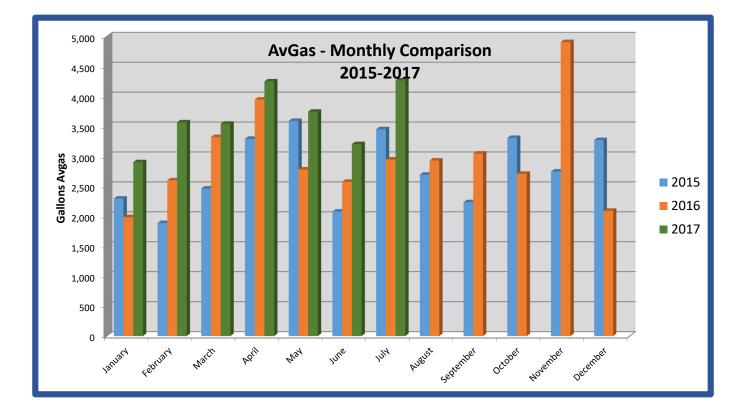
FUTURE MEETINGS

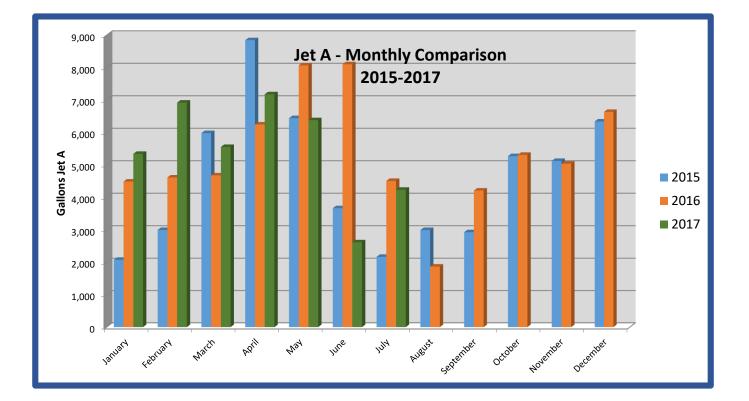
The next Airports Board meeting will be Thursday, August 17, 2017, 1:30pm, Town of Hilton Head Island, Council Chambers.

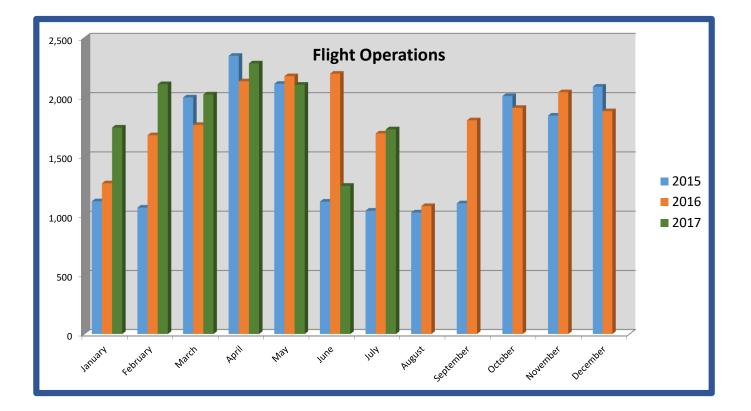
ADJOURNMENT – 2:15 PM

		ARW OPS		
			Tatal	Total
	Avgas	Jet A	Total Flow	Flight Ops
2017	Avgas	Jel A	1101	Ops
2011				
January	2,902	5,347	8,249	1,744
February	3,568	6,924	10,492	2,110
March	3,544	5,559	9,103	2,023
April	4,252	7,181	11,433	2,285
Мау	3,746	6,384	10,130	2,105
June	3,204	2,623	5,827	1,253
July	4,270	4,241	8,511	1,729
August			0	
September			0	
October			0	
November			0	
December			0	
2017 Total	25,486	38,259	63,745	13,249
				Tatal
			Total	Total Flight
	Avgas	Jet A	Flow	Ops
2016	J ***	•••	-	
2010				
2010				
	1,982	4,494	6,476	1,274
January February	1,982 2,598	4,494	6,476	1,274 1,679
January				
January February	2,598	4,619	7,217	1,679
January February March	2,598 3,322	4,619 4,684	7,217 8,006	1,679 1,766
January February March April	2,598 3,322 3,947	4,619 4,684 6,251	7,217 8,006 10,198	1,679 1,766 2,134
January February March April May	2,598 3,322 3,947 2,780	4,619 4,684 6,251 8,072	7,217 8,006 10,198 10,852	1,679 1,766 2,134 2,177
January February March April May June	2,598 3,322 3,947 2,780 2,574	4,619 4,684 6,251 8,072 8,105	7,217 8,006 10,198 10,852 10,679	1,679 1,766 2,134 2,177 2,198
January February March April May June July	2,598 3,322 3,947 2,780 2,574 2,946	4,619 4,684 6,251 8,072 8,105 4,513	7,217 8,006 10,198 10,852 10,679 7,459	1,679 1,766 2,134 2,177 2,198 1,694
January February March April May June July August	2,598 3,322 3,947 2,780 2,574 2,946 2,930	4,619 4,684 6,251 8,072 8,105 4,513 1,877 4,217 5,316	7,217 8,006 10,198 10,852 10,679 7,459 4,807	1,679 1,766 2,134 2,177 2,198 1,694 1,082
January February March April May June July August Septembel	2,598 3,322 3,947 2,780 2,574 2,946 2,930 3,046	4,619 4,684 6,251 8,072 8,105 4,513 1,877 4,217	7,217 8,006 10,198 10,852 10,679 7,459 4,807 7,263	1,679 1,766 2,134 2,177 2,198 1,694 1,082 1,805
January February March April May June July August September October	2,598 3,322 3,947 2,780 2,574 2,946 2,930 3,046 2,708	4,619 4,684 6,251 8,072 8,105 4,513 1,877 4,217 5,316	7,217 8,006 10,198 10,852 10,679 7,459 4,807 7,263 8,024	1,679 1,766 2,134 2,177 2,198 1,694 1,082 1,805 1,910
January February March April May June July August September October November December	2,598 3,322 3,947 2,780 2,574 2,946 2,930 3,046 2,708 4,909 2,090	4,619 4,684 6,251 8,072 8,105 4,513 1,877 4,217 5,316 5,043 6,638	7,217 8,006 10,198 10,852 10,679 7,459 4,807 7,263 8,024 9,952 8,728	1,679 1,766 2,134 2,177 2,198 1,694 1,082 1,805 1,910 2,042 1,882
January February March April May June July August September October November	2,598 3,322 3,947 2,780 2,574 2,946 2,930 3,046 2,708 4,909	4,619 4,684 6,251 8,072 8,105 4,513 1,877 4,217 5,316 5,043	7,217 8,006 10,198 10,852 10,679 7,459 4,807 7,263 8,024 9,952	1,679 1,766 2,134 2,177 2,198 1,694 1,082 1,805 1,910 2,042
January February March April May June July August September October November December	2,598 3,322 3,947 2,780 2,574 2,946 2,930 3,046 2,708 4,909 2,090	4,619 4,684 6,251 8,072 8,105 4,513 1,877 4,217 5,316 5,043 6,638	7,217 8,006 10,198 10,852 10,679 7,459 4,807 7,263 8,024 9,952 8,728	1,679 1,766 2,134 2,177 2,198 1,694 1,082 1,805 1,910 2,042 1,882 1,882 21,643
January February March April May June July August September October November December	2,598 3,322 3,947 2,780 2,574 2,946 2,930 3,046 2,708 4,909 2,090	4,619 4,684 6,251 8,072 8,105 4,513 1,877 4,217 5,316 5,043 6,638	7,217 8,006 10,198 10,852 10,679 7,459 4,807 7,263 8,024 9,952 8,728 99,661	1,679 1,766 2,134 2,177 2,198 1,694 1,082 1,805 1,910 2,042 1,882 21,643
January February March April May June July August September October November December	2,598 3,322 3,947 2,780 2,574 2,946 2,930 3,046 2,708 4,909 2,090	4,619 4,684 6,251 8,072 8,105 4,513 1,877 4,217 5,316 5,043 6,638 63,829	7,217 8,006 10,198 10,852 10,679 7,459 4,807 7,263 8,024 9,952 8,728	1,679 1,766 2,134 2,177 2,198 1,694 1,082 1,805 1,910 2,042 1,882 21,643 Total Flight
January February March April May June July August September October November December 2016 Total	2,598 3,322 3,947 2,780 2,574 2,946 2,930 3,046 2,708 4,909 2,090 35,832	4,619 4,684 6,251 8,072 8,105 4,513 1,877 4,217 5,316 5,043 6,638	7,217 8,006 10,198 10,852 10,679 7,459 4,807 7,263 8,024 9,952 8,728 99,661	1,679 1,766 2,134 2,177 2,198 1,694 1,082 1,805 1,910 2,042 1,882 21,643
January February March April May June July August September October November December	2,598 3,322 3,947 2,780 2,574 2,946 2,930 3,046 2,708 4,909 2,090 35,832	4,619 4,684 6,251 8,072 8,105 4,513 1,877 4,217 5,316 5,043 6,638 63,829	7,217 8,006 10,198 10,852 10,679 7,459 4,807 7,263 8,024 9,952 8,728 99,661	1,679 1,766 2,134 2,177 2,198 1,694 1,082 1,805 1,910 2,042 1,882 21,643 Total Flight
January February March April May June July August September October November December 2016 Total	2,598 3,322 3,947 2,780 2,574 2,946 2,930 3,046 2,708 4,909 2,090 35,832 Avgas	4,619 4,684 6,251 8,072 8,105 4,513 1,877 4,217 5,316 5,043 6,638 63,829	7,217 8,006 10,198 10,852 10,679 7,459 4,807 7,263 8,024 9,952 8,728 99,661	1,679 1,766 2,134 2,177 2,198 1,694 1,082 1,805 1,910 2,042 1,882 21,643 Total Flight Ops
January February March April May June July August September October November December 2016 Total	2,598 3,322 3,947 2,780 2,574 2,946 2,930 3,046 2,708 4,909 2,090 35,832	4,619 4,684 6,251 8,072 8,105 4,513 1,877 4,217 5,316 5,043 6,638 63,829	7,217 8,006 10,198 10,852 10,679 7,459 4,807 7,263 8,024 9,952 8,728 99,661 Total Flow	1,679 1,766 2,134 2,177 2,198 1,694 1,082 1,805 1,910 2,042 1,882 21,643 Total Flight

March	2,460	5,987	8,447	1,998
April	3,293	8,846	12,139	2,349
Мау	3,592	6,447	10,039	2,113
June	2,076	3,674	5,750	1,119
July	3,453	2,177	5,630	1,043
August	2,692	3,002	5,694	1,028
September	2,233	2,935	5,168	1,105
October	3,307	5,277	8,584	2,010
November	2,745	5,130	7,875	1,845
December	3,271	6,343	9,614	2,089
2015 Total	33,300	54,908	88,208	18,890







HXD OPS										
	Avgas	Jet A	Total Flow							
2017	<u> </u>									
January	4,467	45,026	49,493							
February	6,099	47,695	53,794							
March	8,133	64,731	72,864							
April	8,371	96,634	105,005							
May	7,977	77,640	85,617							
June	8,402	81,923	90,325							
July	7,791	59,155	66,946							
August			0							
September			0							
October			0							
November			0							
December			0							
2017 Total	51,240	472,804	524,044							
			Total							
	Avgas	Jet A	Flow							
2016										
January	4,813	49,489	54,302							
February	5,082	52,104	57,186							
March	8,296	62,786	71,082							
April	9,714	96,077	105 701							
Мау			105,791							
iway	7,211	85,347								
June	7,211 8,476		92,558							
-		85,347	92,558 80,176							
June	8,476	85,347 71,700	92,558 80,176							
June July	8,476 7,602	85,347 71,700 77,893	92,558 80,176 85,495							
June July August	8,476 7,602 6,301	85,347 71,700 77,893 65,499	92,558 80,176 85,495 71,800							
June July August September	8,476 7,602 6,301 6,130	85,347 71,700 77,893 65,499 55,190	92,558 80,176 85,495 71,800 61,320							
June July August September October	8,476 7,602 6,301 6,130 6,338	85,347 71,700 77,893 65,499 55,190 56,624	92,558 80,176 85,495 71,800 61,320 62,962							
June July August September October November	8,476 7,602 6,301 6,130 6,338 7,127	85,347 71,700 77,893 65,499 55,190 56,624 63,711	92,558 80,176 85,495 71,800 61,320 62,962 70,838							
June July August September October November	8,476 7,602 6,301 6,130 6,338 7,127	85,347 71,700 77,893 65,499 55,190 56,624 63,711	92,558 80,176 85,495 71,800 61,320 62,962 70,838							
June July August September October November December	8,476 7,602 6,301 6,130 6,338 7,127 3,455	85,347 71,700 77,893 65,499 55,190 56,624 63,711 51,740	92,558 80,176 85,495 71,800 61,320 62,962 70,838 55,195							
June July August September October November December 2016 Total	8,476 7,602 6,301 6,130 6,338 7,127 3,455	85,347 71,700 77,893 65,499 55,190 56,624 63,711 51,740	92,558 80,176 85,495 71,800 61,320 62,962 70,838 55,195							
June July August September October November December	8,476 7,602 6,301 6,130 6,338 7,127 3,455 80,545	85,347 71,700 77,893 65,499 55,190 56,624 63,711 51,740 788,160	92,558 80,176 85,495 71,800 61,320 62,962 70,838 55,195 868,705 Total							
June July August September October November December 2016 Total	8,476 7,602 6,301 6,130 6,338 7,127 3,455 80,545	85,347 71,700 77,893 65,499 55,190 56,624 63,711 51,740 788,160	92,558 80,176 85,495 71,800 61,320 62,962 70,838 55,195 868,705 Total							
June July August September October November December 2016 Total	8,476 7,602 6,301 6,130 6,338 7,127 3,455 80,545	85,347 71,700 77,893 65,499 55,190 56,624 63,711 51,740 788,160	92,558 80,176 85,495 71,800 61,320 62,962 70,838 55,195 868,705 Total							
June July August September October November December 2016 Total 2015	8,476 7,602 6,301 6,130 6,338 7,127 3,455 80,545 80,545	85,347 71,700 77,893 65,499 55,190 56,624 63,711 51,740 788,160 Jet A	92,558 80,176 85,495 71,800 61,320 62,962 70,838 55,195 868,705 Total Flow							
June July August September October November December 2016 Total 2015 January	8,476 7,602 6,301 6,130 6,338 7,127 3,455 80,545 80,545 Avgas 4,850	85,347 71,700 77,893 65,499 55,190 56,624 63,711 51,740 788,160 Jet A 44,370	92,558 80,176 85,495 71,800 61,320 62,962 70,838 55,195 868,705 868,705 Total Flow 49,220							

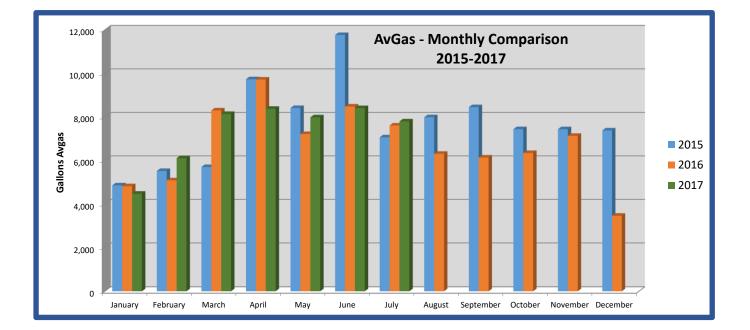
April

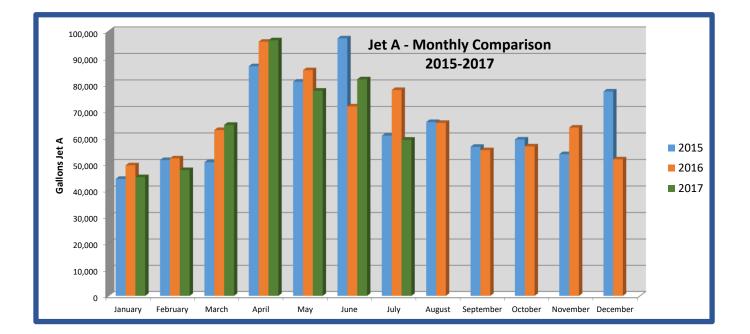
9,728

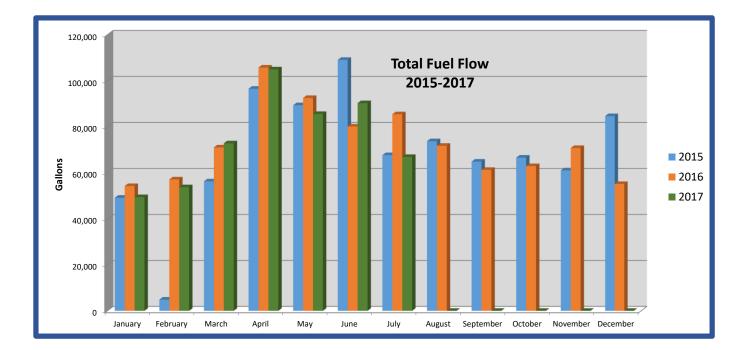
86,852

96,580

Мау	8,408	81,019	89,427
June	11,763	97,366	109,129
July	7,059	60,679	67,738
August	7,984	65,808	73,792
September	8,446	56,467	64,913
October	7,434	59,213	66,647
November	7,433	53,689	61,122
December	7,375	77,324	84,699
2015 Total	91,687	784,885	824,485







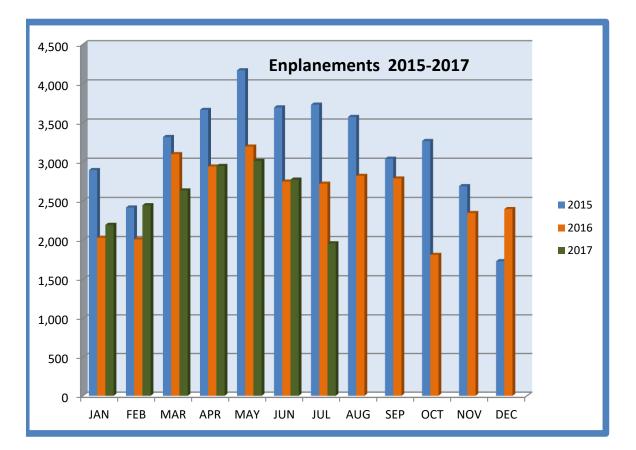
ENPLANEMENTS/DEPLANEMENTS

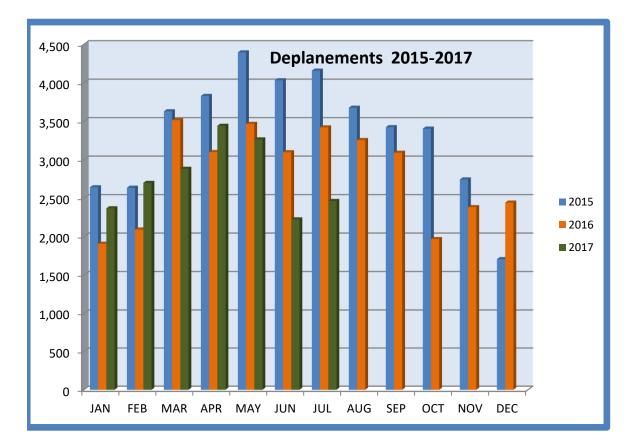
HILTON I	HILTON HEAD ISLAND PASSENGER ENPLANEMENTS(departures) 2014-2025													
	2014	2015	2016	2017	2018	2019	2020	2021	2022	2023	2024	2025		
JAN	2,725	2,896	2,032	2,197										
FEB	2,182	2,418	2,011	2,447										
MAR	4,782	3,318	3,099	2,636										
APR	5,301	3,664	2,941	2,948										
MAY	5,907	4,169	3,196	3,013										
JUN	5,337	3,696	2,749	2,774										
JUL	5,712	3,731	2,722	1,961										
AUG	5,507	3,574	2,822											
SEP	4,547	3,041	2,788											
OCT	5,395	3,267	1,814											
NOV	4,056	2,691	2,348											
DEC	3,224	1,733	2,398											
TOTALS	54,675	38,198	30,920	17,976	0	0	0	0	0	0	0	0		

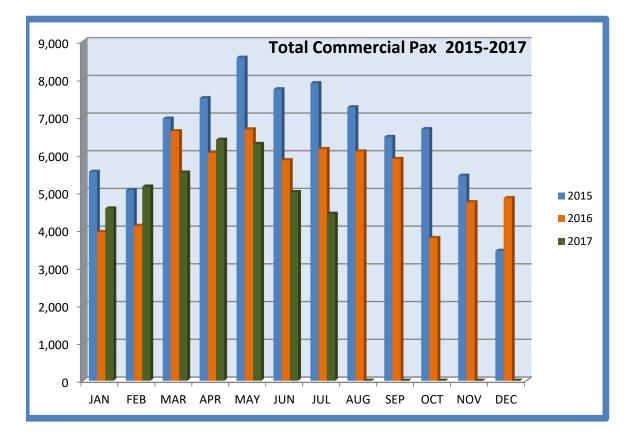
HILTON HEAD ISLAND PASSENGER DEPLANEMENTS(arrivals) 2014-2025

	2014	2015	2016	2017	2018	2019	2020	2021	2022	2023	2024	2025		
JAN	2,523	2,643	1,909	2,369										
FEB	2,382	2,637	2,094	2,700										
MAR	5,510	3,630	3,515	2,883										
APR	5,477	3,830	3,100	3,442										
MAY	6,131	4,396	3,467	3,265										
JUN	5,887	4,033	3,098	2,226										
JUL	6,070	4,159	3,421	2,465										
AUG	5,865	3,677	3,257											
SEP	4,448	3,424	3,092											
ОСТ	5,472	3,405	1,969											
NOV	3,878	2,745	2,385											
DEC	3,272	1,709	2,444											
TOTALS	56,915	38,579	33,751	0	0	0	0	0	0	0	0			

TOTAL P	OTAL PASSENGER ENPLANEMENTS & DEPLANEMENTS 2014-2025													
	2014	2015	2,016	2017	2018	2019	2020	2021	2022	2023	2024	2025		
JAN	5,248	5,539	3,941	4,566										
FEB	4,564	5,055	4,105	5,147										
MAR	10,292	6,948	6,614	5,519										
APR	10,778	7,494	6,041	6,390										
MAY	12,038	8,565	6,663	6,278										
JUN	11,224	7,729	5,847	5,000										
JUL	11,782	7,890	6,143	4,426										
AUG	11,372	7,251	6,079	0										
SEP	8,995	6,465	5,880	0										
OCT	10,867	6,672	3,783	0										
NOV	7,934	5,436	4,733	0										
DEC	6,496	3,442	4,842	0										
TOTALS	111,590	78,486	64,671	37,326										







	ITIN	ERATE		LOC	CAL							YTD Total
TOWER	AIR TAXI	GA	MILITARY	LOCAL GA		VFR	IFR	Total	After Hrs. GA	After Hrs. Comm	Total Ops	Ops
January	308	1,154	18	200	92	984	788	1,772	65	3	1,840	1,840
February	367	1,666	42	256	72	1,358	1,045	2,403	83	0	2.486	4,326
March	448	1,902	24	312	22	1,206	1,503	2,709	96	0	2,805	7,131
April	636	2,163	20	172	20	1,372	1,638	3,010	0	0	3,010	10,141
May	548	2,073	28	334	8	1,590	1,401	2,991	0	0	2,991	13,132
June	525	2,190	40	194	34	1,316	1,667	2,983	0	2	2,985	16,117
July	463	2,360	17	204	30	1,853	1,221	3,074	0	0	3,074	19,191
August		,				,	,	0			0	19,191
September								0			0	19,191
October								0			0	19,191
November								0			0	19,191
December								0			0	19,191
TOTALS 2017	3,295	13,508	189	1,672	278	9,679	9,263	18,942	244	5	19,191	,
		ERATE		LOC		- /	-,	- , -				YTD Total
TOWER	AIR TAXI	GA	MILITARY	LOCAL GA		VFR	IFR	Total	After Hrs. GA	After Hrs. Comm	Total Ops	
January 2016	386	1,367	8	206	30	1,073	924	1,997	186	5	2,188	2,188
February 2016	393	1,490	32	316	48	1,326	953	2,279	166	0	2,445	4,633
March 2016	711	1,856	45	214	76	1,540	1.362	2,902	113	41	3,056	7,689
April 2016	747	1,966	30	218	14	1,402	1,573	2,975	126	44	3,145	10,834
May 2016	569	1,883	24	299	36	1,399	1,412	2,811	126	48	2,985	13,819
June 2016	441	1,996	31	286	42	1,607	1,189	2,796	132	22	2,950	16,769
July 2016	490	2,317	21	330	18	1,870	1,306	3,176	22	26	3,224	19,993
August 2016	461	1,818	18	285	52	1,485	1,149	2,634	60	31	2,725	22,718
September 2016	424	1,526	24	184	51	1,070	1,139	2,209	54	15	2,278	24,996
October 2016	340	1,501	17	160	12	1,042	988	2,030	46	0	2,076	27,072
November 2016	463	1,725	21	108	37	1,112	1,242	2,354	68	3	2,425	29,497
December 2016	337	1,100	16	119	40	750	862	1,612	190	8	1,810	31,307
TOTALS 2016	5,762	20,545	287	2,725	456		14,099	29,775	1,289	243	31,307	- ,
		ERATE		LOC	CAL		,		,		_ ,	YTD Total
TOWER	AIR TAXI	GA	MILITARY	LOCAL GA	LOCAL MIL	VFR	IFR	Total	After Hrs. GA	After Hrs. Comm	Total Ops	1
January 2015	485	1,201	26	282	26	1,044	976	2,020	67	8	2,095	2,095
February 2015	408	1,257	16	448	26	1,232	923	2,155	69	14	2,238	4,333
March 2015	449	1,478	41	230	62	1,109	1,151	2,260	173	51	2,484	6,817
April 2015	598	2,010	48	380	58	1,489	1,605	3,094	183	57	3,334	10,151
May 2015	679	2,274	27	466	26	1,839	1,633	3,472	135	57	3,664	13,815
June 2015	520	2,092	19	482	27	1,817	1,323	3,140	224	52	3,416	17,231
July 2015	503	2,337	22	308	20	1,741	1,449	3,190	187	61	3,438	20,669
August 2015	474	1,910	36	400	66	1,800	1,086	2,886	196	58	3,140	23,809
September 2015	425	1,627	13	288	26	1,203	1,176	2,379	156	39	2,574	26,383
October 2015	509	1,786	65	224	60	1,232	1,366	2,598	165	41	2,804	29,187
November 2015	488	1,539	19	249	4	1,076	1,223	2,299	200	43	2,542	31,729
December 2015	340	1,250	14	250	22	1,044	832	1,876	210	9	2,095	33,824
TOTALS 2015	5.878	20,761	346	4,007	423	16,626	14,743	31,369	1,965	490	33,824	

